

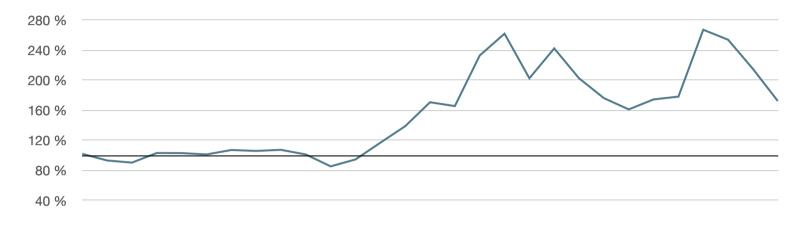
Blockchain Select

Full crypto coverage with a diversified basket of selected blockchain projects.

© 2025 VIRA Ventures

listed on Bloomberg

Strategy Performance



| Portfolio Metrics | Strategy |
|------------------------|----------|
| Since inception | 72,42 % |
| Year to date | -32,10 % |
| Low to top | 251,90 % |
| Max drawdown | -38,47 % |
| Average monthly return | 3,20 %* |

10/22 12/22 02/23 04/23 06/23 08/23 10/23 12/23 02/24 04/24 06/24 08/24 10/24 12/24 02/25

| | | Jan | Feb | Mar | Apr | May | Jun | Jul | Aug | Sep | Oct | Nov | Dec | YTD |
|------|----------|---------|---------|--------|---------|--------|---------|---------|---------|--------|--------|--------|--------|---------|
| 2022 | Strategy | - | - | - | - | - | - | - | - | - | 2,1 % | -8,7 % | -3,1 % | -10,9 % |
| | | | | | | | | | | | | | | |
| 2023 | Strategy | 14,1 % | -0,1 % | -1,7 % | 5,8 % | -1,1 % | 1,4 % | -5,8 % | -15,6 % | 10,7 % | 23,5 % | 18,8 % | 22,9 % | 92,3 % |
| | | | | | | | | | | | | | | |
| 2024 | Strategy | -3,0 % | 40,6 % | 12,5 % | -22,7 % | 19,6 % | -16,4 % | -13,0 % | -8,5 % | 7,6 % | 2,8 % | 49,6 % | -4,8 % | 48,7 % |
| | | | | | | | | | | | | | | |
| 2025 | Strategy | -15,3 % | -19,9 % | | | | | | | | | | | -32,1 % |

The calculation of the Strategy performance is based on the NAV determined as of the first business day following the end of each month.



^{*} Average monthly returns = sum(monthly returns) / n(monthly returns)

Executive Summary

Objective

We are aiming to deliver long-term capital growth by investing in a diversified portfolio of blockchain protocols through a mix of listed coins and tokens. The strategy focuses on identifying both established and emerging blockchain technologies that capture future network value. We provide exposure to the growth potential of blockchain technology while seeking consistent outperformance of standard capitalization-weighted indices.

Competitive Edge

Active management and broad diversification across the crypto universe reduces risk compared to standard capitalization-weighted indices and ensures adaptability to market trends.

Additionally, continuous reinvestments of staking yields maximize compounding growth.

With daily liquidity and direct investment through a bank portfolio, we ensure seamless accessibility.

Team

Our team combines a strong academic foundation with extensive professional experience across Banking, Investments, Real Estate, and Blockchain. Since 2016, we have been at the forefront of blockchain and tech investing, leveraging deep industry knowledge and a proven track record to navigate dynamic markets.



Due Diligence & Portfolio Management

Due Diligence

Our due diligence process involves evaluation of blockchain projects through a structured research framework, including data analysis, in-depth research, and direct engagement with developers and industry experts.

Portfolio Management

Our portfolio is built on a core-satellite approach, centered around 9–12 selected projects from our whitelist. We dynamically adjust allocations, over- or underweighting each project based on market sentiment.

Our due diligence process evaluates projects using key checkpoints:

- Market Opportunity
- Underlying Technology
- Ecosystem Development
- Tokenomics
- Team
- Partnerships & Investors
- Competitive Moat

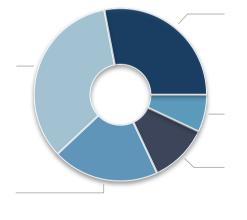
Weekly meetings to discuss rebalancing and the inclusion of new assets from our whitelist into the portfolio. Ad hoc meetings to address restructuring needs following significant movements in the crypto markets that impact our portfolio.

Daily reviews of market cycle indicators and macroeconomic outlooks, complemented by daily monitoring of position limits, performance, and sector exposures.



Our Strategy

Focus Sectors





34% Smart Contracts & L1 • 11% Al

28% DePIN

Strategy Management

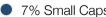
Our strategy is built on a dynamic approach to asset allocation, balancing exposure across different market sectors and blockchain capitalizations - diversifying between established infrastructure protocols, decentralized applications, and niche projects.

We daily monitor market trends to adjust our allocations on a regular basis, ensuring optimal positioning.











Contact



Philipp Racher

Managing Partner

Disclaimer

This document is exclusively for the purpose of information and knowledge transfer. VIRA Ventures LLC is the research provider and strategy advisor that provides the fundamental strategy displayed and explained in this document. The opinions expressed in this document are those of VIRA Ventures LLC at the time of preparation and are subject to change at any time without notice.

Furthermore, the information listed and mentioned does not constitute a recommendation or invitation to conclude contracts for financial services (e.g. asset management) or to conclude other contracts (e.g. custody agreement). In particular, this document does not constitute (individual) investment advice, nor tax, legal or economic advice. This information is no substitute for appropriate investor and product-related advice from a specialist. Before making any investment decision, you should obtain professional advice. Past performance is never an indicator nor a guarantee of the future performance.

This document is expressly not intended for persons whose nationality, place of residence or other characteristics prohibit access to such information on the basis of applicable legislation. Individual services and products are subject to legal restrictions in certain countries.

Financial products based on the described strategy are exclusively intended for distribution to qualified investors

This documents should not be construed as an offer to sell or the solicitation of an offer to buy securities, commodities, or financial products of any kind. VIRA Ventures LLC disclaims all liability for incorrect or incomplete information. No responsibility is accepted for unsolicited submissions. All information is provided without warranty regarding its order, accuracy, completeness, or timeliness.

